Lyndhurst Surgery Patient Participation Survey Feb 2014

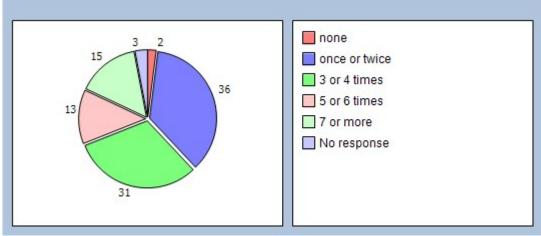
Number of Responses:232

We have designed the following survey surrounding the patient experience at Lyndhurst Surgery. The survey results will be published on the practice notice board and website, and an action plan written to address any areas necessary from the feedback. We greatly appreciate your input, which will be anonymous. Please place the form back in the box provided at reception or return by complete this online by visiting our website www.lyndhurstsurgery.org.uk. Thank you.

1. In the past 12 months, how many times have you seen a nurse or doctor in the practice?

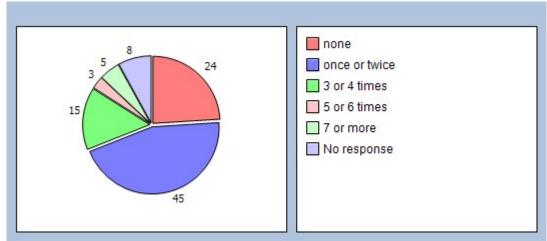
GP

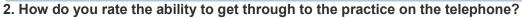
none 2% once or twice 36% 3 or 4 times 31% 5 or 6 times 13% 7 or more 15% No response 3%



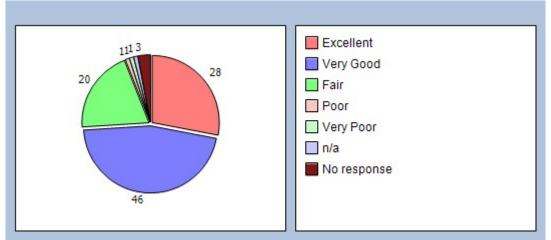
Nurse

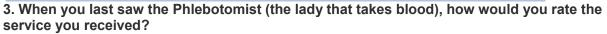
none **24%** once or twice **45%** 3 or 4 times **15%** 5 or 6 times **3%** 7 or more **5%** No response **8%**



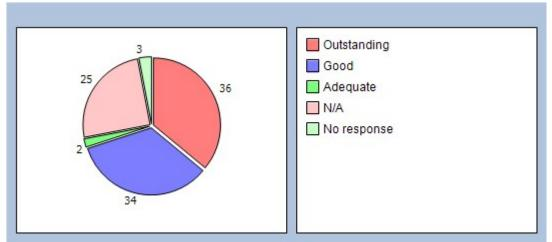


Excellent 28% Very Good 46% Fair 20% Poor 1% Very Poor 1% n/a 1% No response 3%



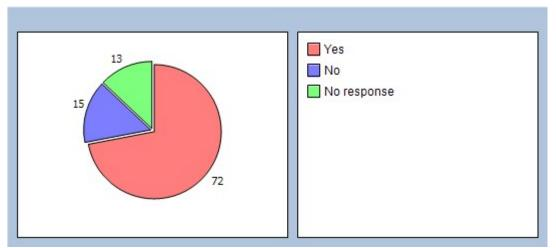


Outstanding **36%** Good **34%** Adequate **2%** Poor **0%** N/A **25%** No response **3%**



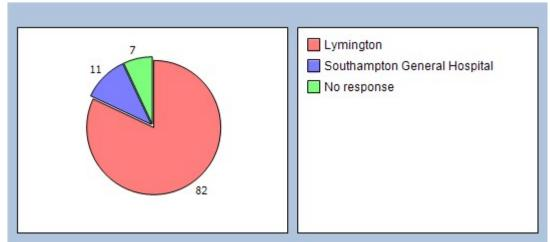
4. We offer an unfunded blood taking service (Phlebotomy) 3 mornings a week. Do you think we offer enough appointments at Lyndhurst?

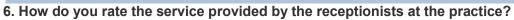




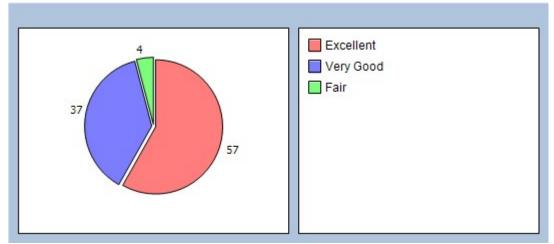
5. If we are not able to acommodate you with a convenient appointment to have your blood taken, what other clinic would you go to?

Lymington **82%** Southampton General Hospital **11%** No response **7%**



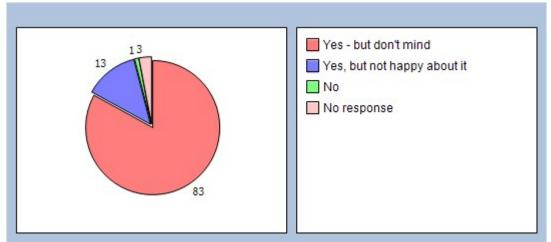


Excellent **57%** Very Good **37%** Fair **4%** Poor **0%**



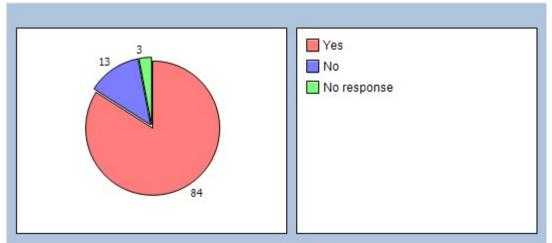
7. When you are at the reception desk, can other patients overhear what you say to the Receptionists,

Yes - but don't mind **83%** Yes, but not happy about it **13%** No **1%** No response **3%**



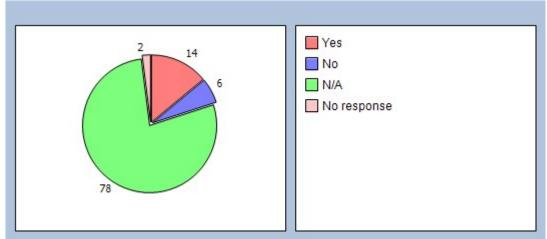
8. Routine appointments are made available up to 6 weeks in advance. Are you happy with this system?

Yes **84%** No **13%** No response **3%**



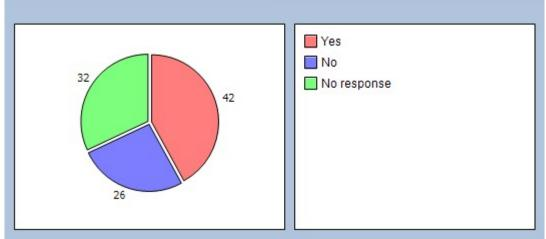
9. We began to provide on-line appointments in October 2013. If you have registered for online appointments have you found this service useful?

Yes 14% No 6% N/A 78% No response 2%



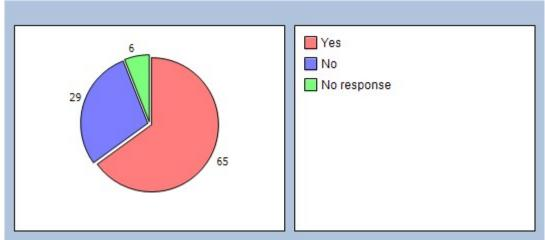
10. If you have not registered yet for this service do you intend to?

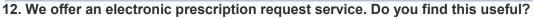
Yes **42%** No **26%** No response **32%**



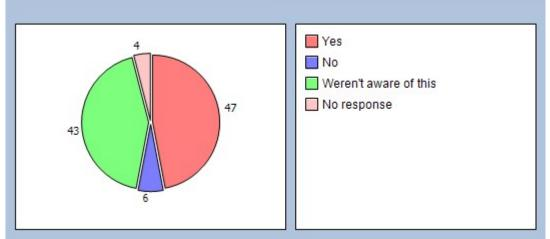
11. We are now beginning to text normal results to patients. Would this be something that would be of interest to you?

Yes **65%** No **29%** No response **6%**



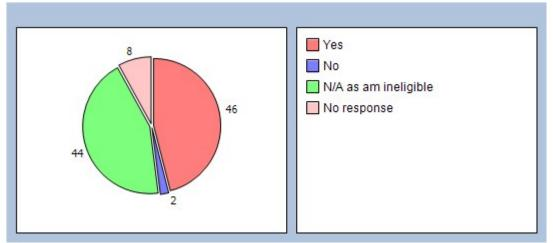


Yes **47%** No **6%** Weren't aware of this **43%** No response **4%**



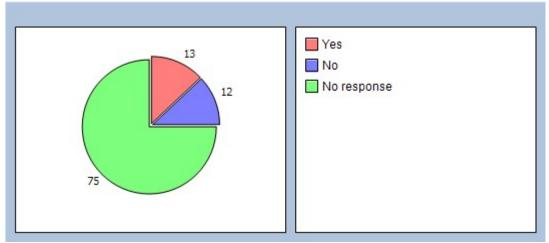
13. For those patients who are over 65 or suffer with a chronic illness, w ere you aware of the details and arrangements for our Winter 2013/14 Flu vaccination campaign?

Yes 46% No 2% N/A as am ineligible 44% No response 8%



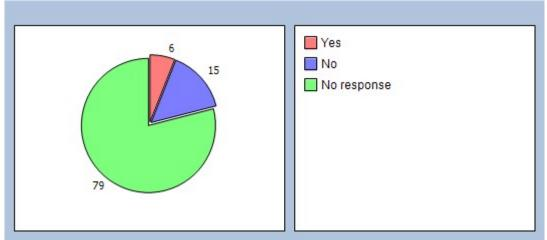






15. If you were aware of the Shingles campaign - did you take up this offer? We still have vaccine available

Yes **6%** No **15%** No response **79%**

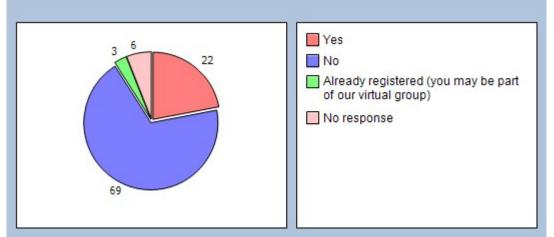


16. Are you aware of the Patient Participation Group which provides a channel of communication between medical and support staff at the surgery and you, the Patient?

Yes 22%

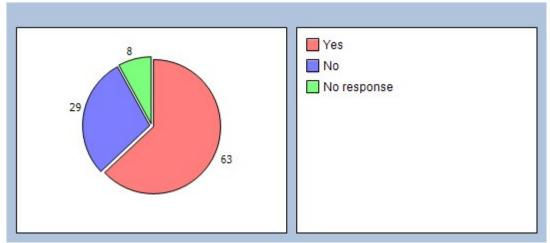
No 69%

Already registered (you may be part of our virtual group) **3%** No response **6%**



17. We are looking to modernise and update our Reception area to increase capacity. Do you feel this would improve your experience of Lyndhurst Surgery?

Yes 63% No 29% No response 8%



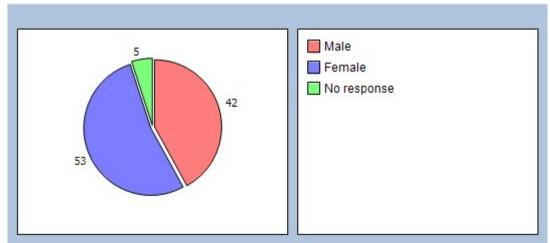
We are interested in any other comments you may have.

As these forms are anonymous we will not be able to respond to you personally, but details will be published in the results analysis on the surgery website.

The closing date for this survey is Friday 28th February 2014 at 6pm.

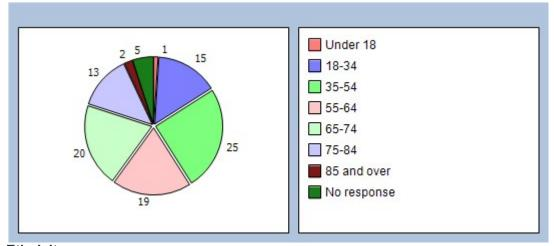
You are invited to discuss the survey results and agree an action plan at Lyndhurst Surgery on Tuesday 18th March at 12.30 pm Finally, we would be grateful if you would provide us with the following information:

Male 42% Female 53% No response 5%



Age group:

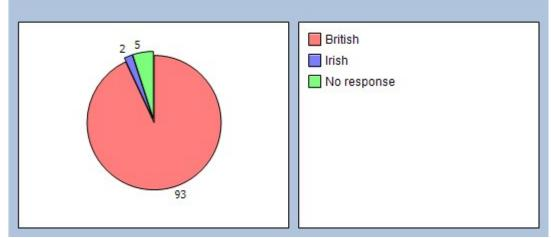
Under 18 1% 18-34 15% 35-54 25% 55-64 19% 65-74 20% 75-84 13% 85 and over 2% No response 5%



Ethnicity:

White

British 93% Irish 2% No response 5%



Mixed

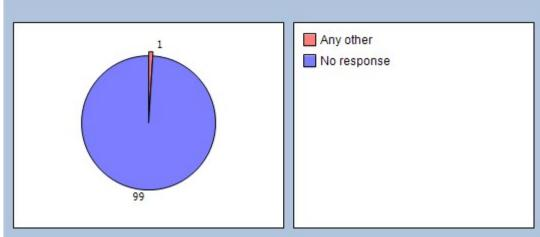
White and Black Caribbean 0% White and Black African 0% White and Black Asian 0% No response 100% Asian or Asian British

Indian 0% Pakistani 0% Bangladeshi 0% No response 100% Black or Black British

African 0% Caribbean 0% No response 100% Chinese or other ethnic Group

Chinese 0% Any other 1%

No response 99%



Thank you.

Lyndhurst Surgery