Lyndhurst Surgery Patient Participation Survey Feb 2012

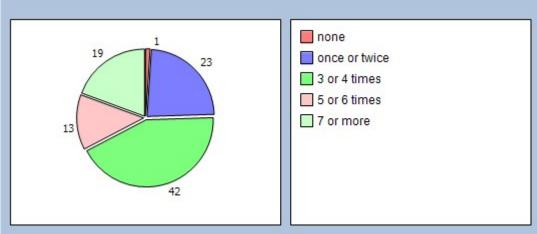
Number of Responses:52

We have designed the following survey surrounding the patient experience at Lyndhurst Surgery. The survey results will be published on the practice notice board and website, and an action plan written to address any areas necessary from the feedback. We greatly appreciate your input, which will be anonymous. Please place the form back in the box provided at reception or return by email to us at hamp-pct.lyndhurstsurgery@nhs.net. Thank you.

1. In the past 12 months, how many times have you seen a nurse or doctor in the practice?

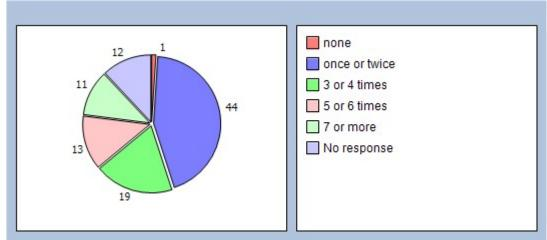
GP

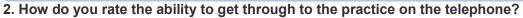
none 1% once or twice 23% 3 or 4 times 42% 5 or 6 times 13% 7 or more 19%



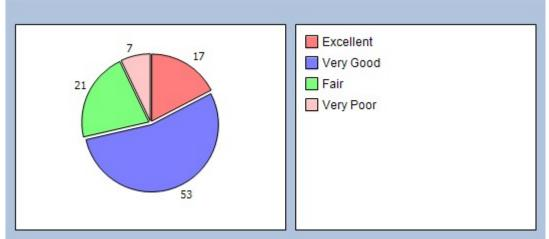
Nurse

none **1%** once or twice **44%** 3 or 4 times **19%** 5 or 6 times **13%** 7 or more **11%** No response **12%**



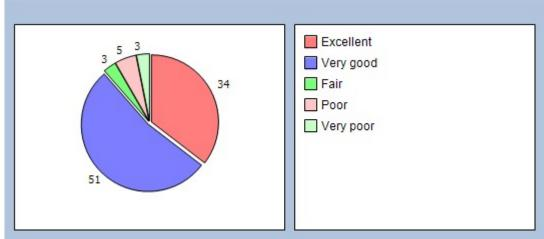


Excellent **17%** Very Good **53%** Fair **21%** Poor **0%** Very Poor **7%** n/a **0%**



3. How do you rate the service provided by the receptionists at the practice?

Excellent 34% Very good 51% Fair 3% Poor 5% Very poor 3% na 0%



4. Are you aware of our online prescription requesting?

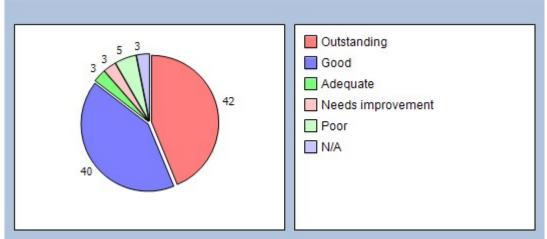
Yes 57%

No (if no and you are interested in signing up please check the website) **42%**



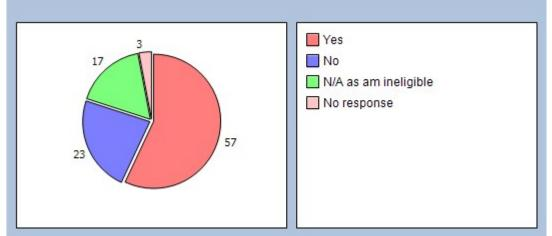
5. When you last saw the nurse, how would you rate the service you received?

Outstanding 42% Good 40% Adequate 3% Needs improvement 3% Poor 5% N/A 3%



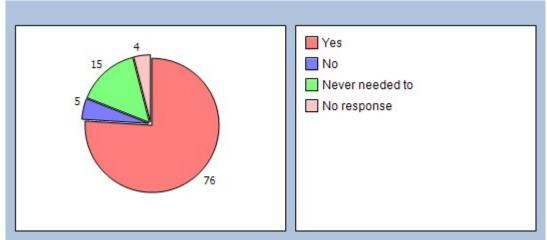
6. Were you aware of the details and arrangements for our Flu vaccination campaign this year?

Yes **57%** No **23%** N/A as am ineligible **17%** No response **3%**



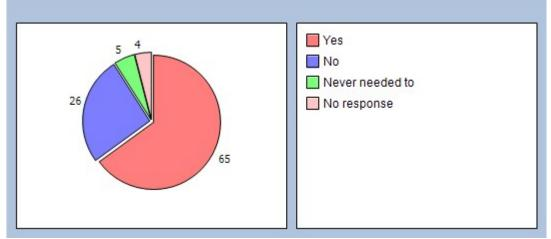
7. When you want to see a doctor urgently, can you normally get seen on the same day or within the next 2 days that the surgery is open?

Yes 76% No 5% Never needed to 15% No response 4%



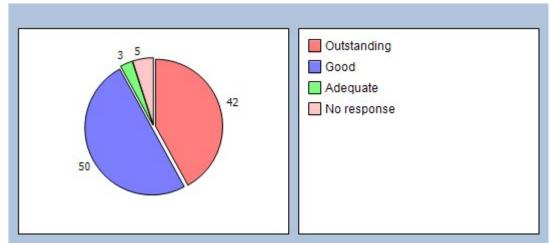
8. Are you happy with the availability of routine appointments?

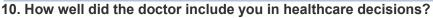
Yes 65% No 26% Never needed to 5% No response 4%



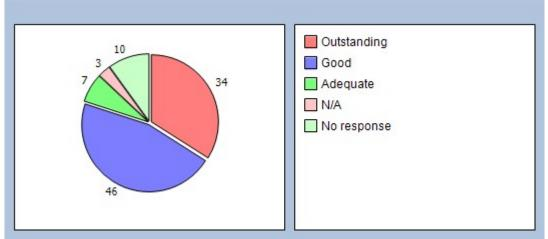
9. Please rate the clarity of the doctor's explanation of your condition and treatment options:

Outstanding 42% Good 50% Adequate 3% Poor 0% N/A 0% No response 5%





Outstanding 34% Good 46% Adequate 7% Poor 0% N/A 3% No response 10%



11. We are interested in any other comments you may have. Please write them here.

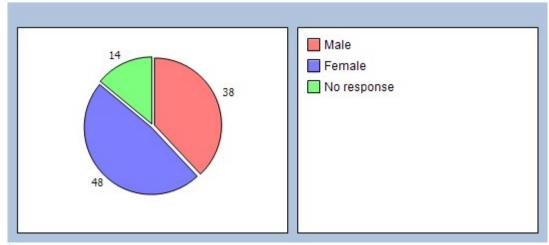
As these forms are anonymous we will not be able to respond to you personally, but details will be published in the results analysis on the surgery website..

Please return the completed forms to hamp-pct.lyndhurstsurgery@nhs.net or by hand or post to the surgery by Monday the 27th February 2012 to ensure inclusion on the patient survey result analysis.

You are invited to discuss the survey results and agree an action plan at Lyndhurst Surgery on Tuesday 6th March 2012 at 12.45pm.

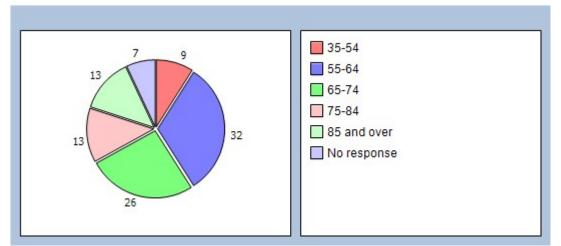
Finally, we would be grateful if you would provide us with the following information:

Male **38%** Female **48%** No response **14%**





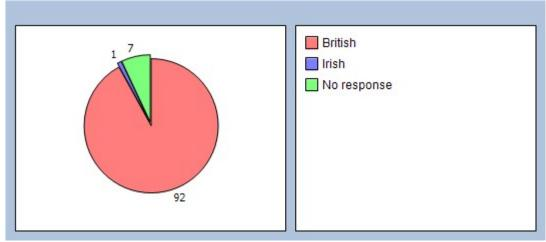
Under 18 0% 18-34 0% 35-54 9% 55-64 32% 65-74 26% 75-84 13% 85 and over 13% No response 7%





White

British **92%** Irish **1%** No response **7%**



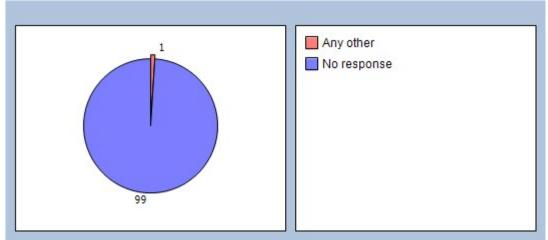
Mixed

White and Black Caribbean **0%** White and Black African **0%** White and Black Asian **0%** No response **100% Asian or Asian British**

Indian 0% Pakistani 0% Bangladeshi 0% No response 100% Black or Black British

African 0% Caribbean 0% No response 100% Chinese or other ethnic Group

Chinese **0%** Any other **1%** No response **99%**



Thank you.

Lyndhurst Surgery